UNITED STATES SECURITIES AND EXCHANGE COMMISSION

WASHINGTON, D.C. 20549

CURRENT REPORT

Pursuant to Section 13 or 15(d) of the Securities Exchange Act of 1934

Date of Report (Date of earliest event reported): November 19, 2019

CRISPR THERAPEUTICS AG

(Exact name of Registrant as Specified in Its Charter)

Switzerland (State or Other Jurisdiction of Incorporation) 001-37923 (Commission File Number) Not Applicable (IRS Employer Identification No.)

Baarerstrasse 14 6300 Zug, Switzerland (Address of Principal Executive Offices)

Not Applicable (Zip Code)

Registrant's Telephone Number, Including Area Code: +41 (0)41 561 32 77

Not Applicable Former Name or Former Address, if Changed Since Last Rep

	(Pormer Name of Pormer Address, if Changed Since East Report)				
	eck the appropriate box below if the Form 8-K filing is in the powing provisions (see General Instructions A.2. below):	3 3	iling obligation of the registrant under any of the		
	Written communications pursuant to Rule 425 under t	he Securities Act (17 CFR 230.425)			
	Soliciting material pursuant to Rule 14a-12 under the Exchange Act (17 CFR 240.14a-12)				
	Pre-commencement communications pursuant to Rule	ncement communications pursuant to Rule 14d-2(b) under the Exchange Act (17 CFR 240.14d-2(b))			
	Pre-commencement communications pursuant to Rule	cement communications pursuant to Rule 13e-4(c) under the Exchange Act (17 CFR 240.13e-4(c))			
Seci	urities registered pursuant to Section 12(b) of the Act:				
	Title of each class	Trading Symbol(s)	Name of each exchange on which registered		
	Common Shares, CHF 0.03 par value	CRSP	NASDAQ Stock Market LLC		
	•	CNSI	NASDAQ Stock Market LLC		
	cate by check mark whether the registrant is an emergin pter) or Rule 12b-2 of the Securities Exchange Act of 19	g growth company as defined in Rule	•		
chap	cate by check mark whether the registrant is an emergin	g growth company as defined in Rule	•		

Item 7.01. Regulation FD Disclosure.

On November 19, 2019, CRISPR Therapeutics AG (the "Company") issued a press release announcing interim data from the first two patients treated with CTX001[®] in ongoing Phase 1/2 clinical trials. A copy of the press release is attached hereto as Exhibit 99.1.

The information in this Item 7.01 of Form 8-K, including the accompanying Exhibit 99.1, shall not be deemed "filed" for purposes of Section 18 of the Securities Exchange Act of 1934 (the "Exchange Act"), or otherwise subject to the liability of such section, nor shall such information be deemed incorporated by reference in any filing under the Securities Act of 1933 or the Exchange Act, regardless of the general incorporation language of such filing, except as shall be expressly set forth by specific reference in such filing.

Item 8.01. Other Events.

On November 19, 2019, the Company hosted a conference call and webcast to discuss interim data from the first two patients treated with CTX001 in ongoing Phase 1/2 clinical trials. A copy of the presentation slides used by the Company during the conference call and webcast is attached hereto as Exhibit 99.2 and is incorporated herein by reference.

Item 9.01. Financial Statements and Exhibits.

(d) Exhibits:

Evhibit

No.	<u>Description</u>
99.1	Press Release issued by CRISPR Therapeutics AG and Vertex Pharmaceuticals Incorporated, dated November 19, 2019
99.2	Presentation slides of CRISPR Therapeutics AG, dated November 19, 2019
104	Cover Page Interactive Data File (embedded within the Inline XBRL document)

SIGNATURES

Pursuant to the requirements of the Securities Exchange Act of 1934, the registrant has duly caused this report to be signed on its behalf by the undersigned hereunto duly authorized.

CRISPR THERAPEUTICS AG

Date: November 19, 2019

By: /s/ Samarth Kulkarni

Samarth Kulkarni, Ph.D. Chief Executive Officer





CRISPR Therapeutics and Vertex Announce Positive Safety and Efficacy Data From First Two Patients Treated With Investigational CRISPR/Cas9 Gene-Editing Therapy CTX001® for Severe Hemoglobinopathies

-Two patients treated with CTX001 successfully engrafted and demonstrated an initial safety profile consistent with myeloablative busulfan conditioning and autologous hematopoietic stem cell transplant-

-Beta thalassemia: Patient is transfusion independent with total hemoglobin level of 11.9 g/dL and 10.1 g/dL fetal hemoglobin at nine months after CTX001 infusion-

- Sickle cell disease: Patient is free of vaso-occlusive crises with total hemoglobin level of 11.3 g/dL and 46.6% fetal hemoglobin at four months after CTX001 infusion-

-CRISPR Therapeutics will host a conference call today at 8:00 a.m. ET to review these data-

ZUG, Switzerland and CAMBRIDGE and BOSTON, Mass., November 19, 2019 – CRISPR Therapeutics (NASDAQ: CRSP) and Vertex Pharmaceuticals Incorporated (NASDAQ: VRTX) today announced positive, interim data from the first two patients with severe hemoglobinopathies treated with the investigational CRISPR/Cas9 gene-editing therapy CTX001 in ongoing Phase 1/2 clinical trials. One patient with transfusion-dependent beta thalassemia (TDT) received CTX001 in the first quarter of 2019 and data for this patient reflect nine months of safety and efficacy follow-up. One patient with severe sickle cell disease (SCD) received CTX001 in mid-2019 and data for this patient reflect four months of safety and efficacy follow-up. These studies are ongoing and patients will be followed for approximately two years following infusion. Several additional patients have been enrolled and have had drug product manufactured across the two studies.

Transfusion-Dependent Beta Thalassemia

The patient with TDT has the 60/IVS-I-110 genotype and required 16.5 transfusions per year (annualized rate during the two years prior to consenting for the study) before enrolling in the clinical study. The patient achieved neutrophil engraftment 33 days after CTX001 infusion and platelet engraftment 37 days after infusion. Two serious adverse events (SAEs) occurred, neither of which the principal investigator (PI) considered related to CTX001: pneumonia in the presence of neutropenia and veno-occlusive liver disease attributed to busulfan conditioning; both subsequently resolved. At nine months after CTX001 infusion, the patient was transfusion independent and had total hemoglobin levels of 11.9 g/dL, 10.1 g/dL fetal hemoglobin, and 99.8% F-cells (erythrocytes expressing fetal hemoglobin).





Sickle Cell Disease

The patient with SCD experienced seven vaso-occlusive crises (VOCs) per year (annualized rate during the two years prior to consenting for the study) before enrolling in the clinical study. The patient achieved neutrophil and platelet engraftment 30 days after CTX001 infusion. Three SAEs occurred, none of which the PI considered related to CTX001: sepsis in the presence of neutropenia, cholelithiasis, and abdominal pain, all of which resolved. At four months after CTX001 infusion, the patient was free of VOCs and had total hemoglobin levels of 11.3 g/dL, 46.6% fetal hemoglobin, and 94.7% F-cells (erythrocytes expressing fetal hemoglobin).

"We are very encouraged by these preliminary data, the first such data to be reported for patients with beta thalassemia and sickle cell disease treated with our CRISPR/Cas9 edited autologous hematopoietic stem cell candidate, CTX001," said Samarth Kulkarni, Ph.D., Chief Executive Officer of CRISPR Therapeutics. "These data support our belief in the potential of our therapies to have meaningful benefit for patients following a one-time intervention. We continue to enroll these studies as we drive forward to develop CRISPR/Cas9 therapies as a new class of transformative medicines to treat serious diseases."

"The data we announced today are remarkable and demonstrate that CTX001 has the potential to be a curative CRISPR/Cas9-based gene-editing therapy for people with sickle cell disease and beta thalassemia," said Jeffrey Leiden, M.D., Ph.D., Chairman, President and Chief Executive Officer of Vertex. "While the data are exciting, we are still in the early phase of this clinical program. We look forward to continuing to work with physicians, patients, caregivers and families over the coming months and years to bring forward the best possible therapy for these two serious diseases and to continue to accelerate our gene-editing programs for other serious diseases such as Duchenne muscular dystrophy and myotonic dystrophy type 1."

About the Phase 1/2 Study in Transfusion-Dependent Beta Thalassemia

The ongoing Phase 1/2 open-label trial, CLIMB-Thal-111, is designed to assess the safety and efficacy of a single dose of CTX001 in patients ages 18 to 35 with TDT. The study will enroll up to 45 patients and follow patients for approximately two years after infusion. Each patient will be asked to participate in a long-term follow-up study. Enrollment is ongoing at six clinical trial sites in the United States, Canada and Europe.

About the Phase 1/2 Study in Sickle Cell Disease

The ongoing Phase 1/2 open-label trial, CLIMB-SCD-121, is designed to assess the safety and efficacy of a single dose of CTX001 in patients ages 18 to 35 with severe SCD. The study will enroll up to 45 patients and follow patients for approximately two years after infusion. Each patient will be asked to participate in a long-term follow-up study. Enrollment is ongoing at 12 clinical trial sites in the United States, Canada and Europe.





About the Gene-Editing Process in These Trials

Patients who enroll in these studies will have hematopoietic stem and progenitor cells collected from peripheral blood. The patient's cells will be edited using the CRISPR/Cas9 technology. The edited cells, CTX001, will then be infused back into the patient as part of a stem cell transplant, a process which involves, among other things, a patient being treated with myeloablative busulfan conditioning. Patients undergoing stem cell transplants may also encounter side effects (ranging from mild to severe) that are unrelated to the administration of CTX001. Patients will initially be monitored to determine when the edited cells begin to produce mature blood cells, a process known as engraftment. After engraftment, patients will continue to be monitored to track the impact of CTX001 on multiple measures of disease.

CRISPR Therapeutics Conference Call and Webcast

CRISPR Therapeutics will host a conference call and webcast today at 8:00 a.m. ET. The webcast and presentation will be made available on the CRISPR Therapeutics website at https://crisprtx.gcs-web.com/events in the Investors section under Events and Presentations. Following the live audio webcast, a replay will be available on the Company's website for approximately 30 days.

Dial-In Information

Live (U.S. / Canada): (800) 895-3361 Live (International): (785) 424-1062

Conference ID: 87198237

About CTX001

CTX001 is an investigational ex vivo CRISPR gene-edited therapy that is being evaluated for patients suffering from TDT or severe SCD in which a patient's hematopoietic stem cells are engineered to produce high levels of fetal hemoglobin (HbF; hemoglobin F) in red blood cells. HbF is a form of the oxygen-carrying hemoglobin that is naturally present at birth and is then replaced by the adult form of hemoglobin. The elevation of HbF by CTX001 has the potential to alleviate transfusion requirements for TDT patients and painful and debilitating sickle crises for SCD patients.

CTX001 is being developed under a co-development and co-commercialization agreement between CRISPR Therapeutics and Vertex.

About the CRISPR-Vertex Collaboration

CRISPR Therapeutics and Vertex entered into a strategic research collaboration in 2015 focused on the use of CRISPR/Cas9 to discover and develop potential new treatments aimed at the underlying genetic causes of human disease. CTX001 represents the first treatment to emerge from the joint research program. CRISPR Therapeutics and Vertex will jointly develop and commercialize CTX001 and equally share all research and development costs and profits worldwide.





About CRISPR Therapeutics

CRISPR Therapeutics is a leading gene editing company focused on developing transformative gene-based medicines for serious diseases using its proprietary CRISPR/Cas9 platform. CRISPR/Cas9 is a revolutionary gene editing technology that allows for precise, directed changes to genomic DNA. CRISPR Therapeutics has established a portfolio of therapeutic programs across a broad range of disease areas including hemoglobinopathies, oncology, regenerative medicine and rare diseases. To accelerate and expand its efforts, CRISPR Therapeutics has established strategic collaborations with leading companies including Bayer AG, Vertex Pharmaceuticals and ViaCyte, Inc. CRISPR Therapeutics AG is headquartered in Zug, Switzerland, with its wholly-owned U.S. subsidiary, CRISPR Therapeutics, Inc., and R&D operations based in Cambridge, Massachusetts, and business offices in London, United Kingdom. For more information, please visit www.crisprtx.com.

CRISPR Therapeutics Forward-Looking Statement

This press release may contain a number of "forward-looking statements" within the meaning of the Private Securities Litigation Reform Act of 1995, as amended, including statements regarding CRISPR Therapeutics' expectations about any or all of the following: (i) the safety, efficacy and clinical progress of CRISPR Therapeutics' CTX001 clinical program; (ii) the status and scope of ongoing and potential future clinical trials (including, without limitation, the timing of filing of clinical trial applications and INDs, any approvals thereof and the timing of commencement of clinical trials), development timelines and discussions with regulatory authorities related to product candidates under development by CRISPR Therapeutics and its collaborators; (iii) the number of patients that will be evaluated, the anticipated date by which enrollment will be completed and the data that will be generated by ongoing and planned clinical trials, and the ability to use that data for the design and initiation of further clinical trials; v(iv) the intellectual property coverage and positions of CRISPR Therapeutics, its licensors and third parties; (v) the sufficiency of CRISPR Therapeutics' cash resources; and (vi) the therapeutic value, development, and commercial potential of CRISPR/Cas9 gene editing technologies and therapies. Without limiting the foregoing, the words "believes," "anticipates," "plans," "expects" and similar expressions are intended to identify forward-looking statements. You are cautioned that forward-looking statements are inherently uncertain. Although CRISPR Therapeutics believes that such statements are based on reasonable assumptions within the bounds of its knowledge of its business and operations, forward-looking statements are neither promises nor guarantees and they are necessarily subject to a high degree of uncertainty and risk. Actual performance and results may differ materially from those projected or suggested in the forward-looking statements due to various risks and uncertainties. These risks and uncertainties include, among others; the potential for initial and preliminary data from any clinical trial (including CTX001) not to be indicative of final trial results; the risk that the initial data from a limited number of patients (as is the case with CTX001 at this time) may not be indicative of results from the full planned study population; the outcomes for each CRISPR Therapeutics' planned clinical trials and studies may not be favorable; that one or more of CRISPR Therapeutics' internal or external product candidate programs will not proceed as planned for technical, scientific or commercial reasons, that future competitive or other market factors may





adversely affect the commercial potential for CRISPR Therapeutics' product candidates; uncertainties inherent in the initiation and completion of preclinical studies for CRISPR Therapeutics' product candidates; availability and timing of results from preclinical studies; whether results from a preclinical trial will be predictive of future results of the future trials; uncertainties about regulatory approvals to conduct trials or to market products; uncertainties regarding the intellectual property protection for CRISPR Therapeutics' technology and intellectual property belonging to third parties, and the outcome of proceedings (such as an interference, an opposition or a similar proceeding) involving all or any portion of such intellectual property; and those risks and uncertainties described under the heading "Risk Factors" in CRISPR Therapeutics' most recent annual report on Form 10-K, and in any other subsequent filings made by CRISPR Therapeutics with the U.S. Securities and Exchange Commission, which are available on the SEC's website at www.sec.gov. Existing and prospective investors are cautioned not to place undue reliance on these forward-looking statements, which speak only as of the date they are made. CRISPR Therapeutics disclaims any obligation or undertaking to update or revise any forward-looking statements contained in this press release, other than to the extent required by law.

About Vertex

Vertex is a global biotechnology company that invests in scientific innovation to create transformative medicines for people with serious diseases. The company has four approved medicines that treat the underlying cause of cystic fibrosis (CF) — a rare, life-threatening genetic disease — and has several ongoing clinical and research programs in CF. Beyond CF, Vertex has a robust pipeline of investigational small molecule medicines in other serious diseases where it has deep insight into causal human biology, including pain, alpha-1 antitrypsin deficiency, and APOL1-mediated kidney disease. In addition, Vertex has a rapidly expanding pipeline of genetic and cell therapies for diseases such as sickle cell disease, beta thalassemia, Duchenne muscular dystrophy and type 1 diabetes mellitus.

Founded in 1989 in Cambridge, Mass., Vertex's global headquarters is now located in Boston's Innovation District and its international headquarters is in London, UK. Additionally, the company has research and development sites and commercial offices in North America, Europe, Australia and Latin America. Vertex is consistently recognized as one of the industry's top places to work, including 10 consecutive years on Science magazine's Top Employers list and top five on the 2019 Best Employers for Diversity list by Forbes. For company updates and to learn more about Vertex's history of innovation, visit www.vrtx.com or follow us on Facebook, Twitter, LinkedIn, YouTube and Instagram.

(VRTX-GEN)

Vertex Special Note Regarding Forward-Looking Statements

This press release contains forward-looking statements as defined in the Private Securities Litigation Reform Act of 1995, including, without limitation, the information provided regarding the status of, and expectations with respect to, the CTX001 clinical development program.





While Vertex believes the forward-looking statements contained in this press release are accurate, these forward-looking statements represent the company's beliefs only as of the date of this press release, and there are a number of factors that could cause actual events or results to differ materially from those indicated by such forward-looking statements. Those risks and uncertainties include that the development of CTX001 may not proceed due to safety, efficacy or other reasons, and other risks listed under Risk Factors in Vertex's annual report and quarterly reports filed with the Securities and Exchange Commission and available through the company's website at www.vrtx.com. Vertex disclaims any obligation to update the information contained in this press release as new information becomes available.

CRISPR Therapeutics Investor Contact:

Susan Kim, +1 617-307-7503 <u>susan.kim@crisprtx.com</u>

CRISPR Therapeutics Media Contact:

Jennifer Paganelli WCG on behalf of CRISPR +1 347-658-8290 jpaganelli@wcgworld.com

Vertex Pharmaceuticals Incorporated

Investors:

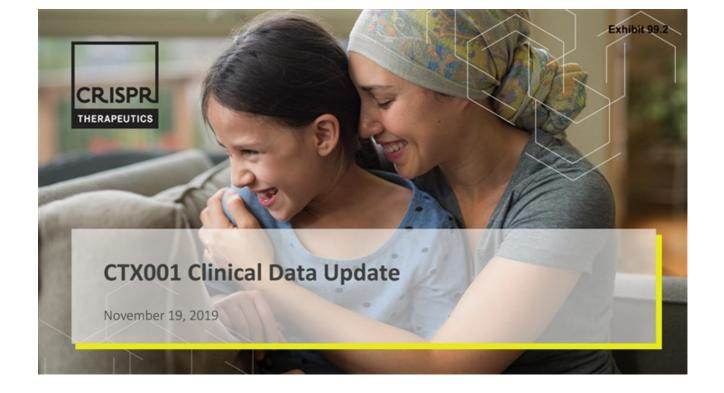
Michael Partridge, +1 617-341-6108 or Zach Barber, +1 617-341-6470 or Leah Gibson, +1 617-961-1507

Media: mediainfo@vrtx.com

or

North America:

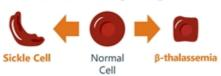
Heather Nichols, +1 617-341-6992 <u>Heather_Nichols@vrtx.com</u>



Hemoglobinopathies – sickle cell disease (SCD) and β -thalassemia (β -thal)



Blood disorders caused by *mutations* in the β -globin gene



Significant worldwide burden



High morbidity and mortality





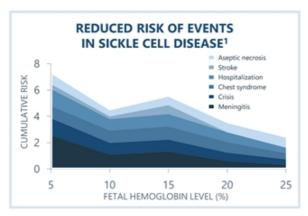


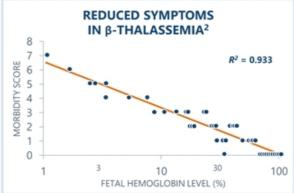
Heavy burden of patient care



Persistence of fetal hemoglobin alleviates symptoms





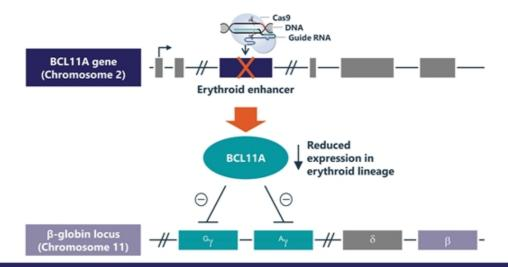


Rare patients continue to express HbF into adulthood, a condition known as hereditary persistence of fetal hemoglobin (HPFH), and these patients experience reduced or no symptoms

1. Powars, et al. Blood 1984; 2. Musallam, et al. Blood 2012

CTX001 edits the BCL11A erythroid enhancer region





Editing of the erythroid enhancer region of BCL11A causes induction of y-globin, a subunit of fetal hemoglobin (HbF)

и

CLIMB 111 and CLIMB 121: Phase 1/2 studies in patients with β -thal and SCD, respectively









Phase 1 / 2, international, multi-center, open-label, single arm study

Phase 1 / 2, international, multi-center, open-label, single arm study

Target enrollment 45 patients between 18-35 years of age with transfusion dependent thalassemia (TDT), including $\beta0/\beta0$ genotypes

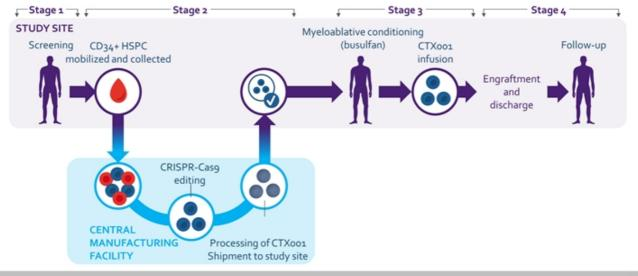
45 patients between 18 – 35 years of age with severe SCD and a history of ≥2 vaso-occlusive crises/yr over the previous two years

Primary endpoint

Proportion of patients achieving sustained transfusion reduction for at least 6 months starting 3 months after CTX001 infusion Proportion of patients with HbF ≥ 20%, sustained for at least 3 months starting 6 months after CTX001 infusion

Trials involve a stem cell transplant using CTX001 – an investigational treatment





CLIMB THAL-111: Patient baseline and treatment characteristics



Patient baseline

Genotype	β ⁰ /IVS-I- 110
Gender	F
Age at consent, years	19
Pre-study pRBC transfusions Episodes/year ²	16.5

Treatment characteristics

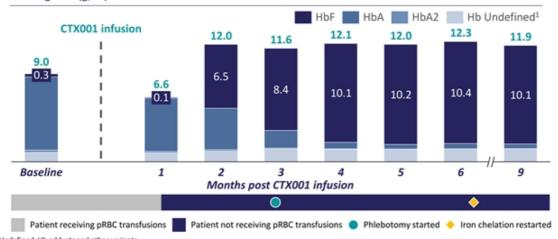
- Successful engraftment¹
 - Neutrophil engraftment at study day 33
 - Platelet engraftment at study day 37
- Initial safety profile consistent with myeloablative busulfan conditioning and autologous HSCT
- 2 SAEs occurred, neither considered related to CTX001 by study investigator, both resolved:
 - Veno-occlusive liver disease attributed to busulfan conditioning
 - Pneumonia in the presence of neutropenia

¹ Neutrophil engraftment defined as absolute neutrophil count ≥500 cells/µL for three consecutive days, and platelet engraftment defined as unsupported platelet count ≥ 20,000/µL 2 Annualized rate during the two years prior to consenting for the study

First TDT patient treated is transfusion free with sustained HbF > 10 g/dL



Hemoglobin fractionation over time pre and post CTX001 infusion, Hemoglobin (g/dL)



1 Hb Undefined: Hb adducts and other variants.

HbF is highly pancellular in peripheral RBCs



Peripheral RBC F-cells

% F-cells (circulating RBCs expressing fetal hemoglobin)



CLIMB SCD-121: Patient baseline and treatment characteristics



Patient baseline

Genotype	β ^s /β ^s
Gender	F
Age at consent, years	33
Pre-study VOCs, VOCs / year ²	7

Treatment characteristics

- Successful engraftment¹
 - Neutrophil engraftment at study day 30
 - Platelet engraftment at study day 30
- Initial safety profile consistent with myeloablative busulfan conditioning and autologous HSCT
- 3 SAEs occurred, none considered related to CTX001 by study investigator, all resolved:
 - Sepsis in the presence of neutropenia
 - Cholelithiasis
 - Abdominal pain

¹ Neutrophil engraftment defined as absolute neutrophil count ≥500 cells/µL for three consecutive days, and platelet engraftment defined as unsupported platelet count ≥ 50,000/µL 2 Annualized rate during the two years prior to consenting for the study

First patient treated in CLIMB SCD-121 had 46.6% HbF at 4 months after CTX001 infusion



Hemoglobin fractionation over time pre and post CTX001 infusion,



Months post CTX001 infusion

Patient has had no reported VOCs since CTX001 infusion

Patient receiving pRBC transfusions

Patient not receiving pRBC transfusions

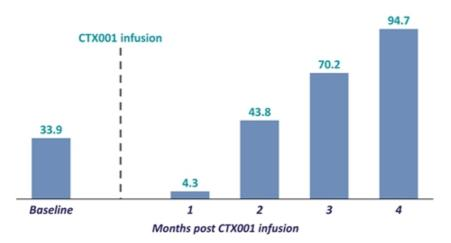
1 Hb Undefined: Hb adducts and other variants.

HbF is highly pancellular in peripheral RBCs



Peripheral RBC F-cells

% F-cells (circulating RBCs expressing fetal hemoglobin)



Conclusions



- Initial safety profile of CTX001 is consistent with myeloablative busulfan conditioning and autologous hematopoietic stem cell transplant
- First patient with transfusion dependent β -thalassemia and β^0 /IVS-I-110 genotype in CLIMB THAL-111 has stopped pRBC transfusions
 - HbF sustained >10 g/dL at 9 months post infusion
- First patient with severe sickle cell disease in CLIMB SCD-121 has had no vasoocclusive crises (VOC) since CTX001 treatment and has stopped pRBC transfusions
 - HbF of 46.6% at 4 months post infusion